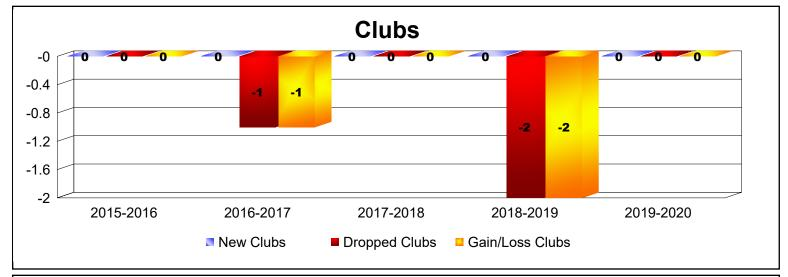
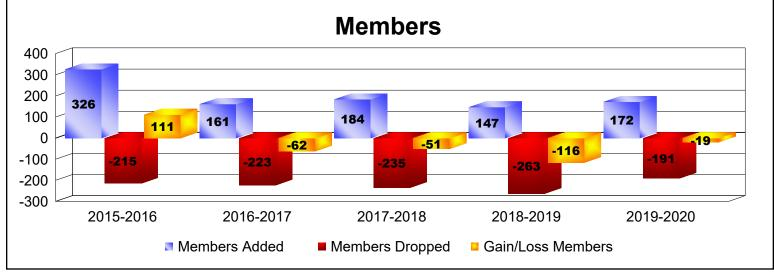
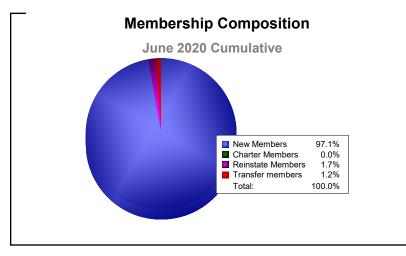
District 334 E

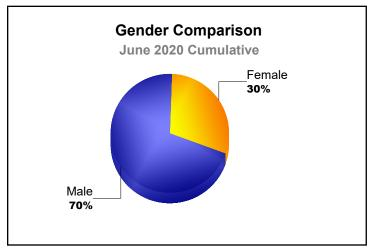
As of June 2020 Cumulative

Year	New Clubs	Dropped Clubs	Gain/ Loss Clubs	New Members	Charter Members	Reinstate Members	Transfer Members	Total Member Added	Total Members Dropped	Gain/ Loss Members
2015-2016	0	0	0	326	0	0	0	326	-215	111
2016-2017	0	-1	-1	156	0	4	1	161	-223	-62
2017-2018	0	0	0	176	0	7	1	184	-235	-51
2018-2019	0	-2	-2	139	0	3	5	147	-263	-116
2019-2020	0	0	0	167	0	3	2	172	-191	-19
Average	0	-1	-1	193	0	3	2	198	-225	-27









MBR0065 Page 1 of 1 7/7/2020 3:43:57AM